			4-
Name:	Date	Period	15

INTRODUCTION TO EARTH SYSTEMS

Purpose – to identify the five main Earth systems and how they interact with each other

Activity 1 - Earth Systems

Directions – Use your Chromebook to research what each Earth system means and provide 3 examples for each.

	What it means	Examples
Geo-sphere		1.
		2.
		3.
		1.
Hydro-sphere		2.
		3.
		4
Atmo-sphere		1.
		2.
		3.
Bio-sphere		1.
		2.
		3.
Helio-sphere		1.
		2.
		3.

Analysis Questions


- 1. Do you think **clouds** should be classified as part of the **atmosphere**, or part of the **hydrosphere**? Explain why.
- 2. Do you think a hammer head shark should be part of the **hydrosphere** or the **biosphere**? Explain why.

Activity 2 - A Coloring Interaction

Directions: In the pictures below identify where the main Earth systems are located by assigning a color to represent each of the systems. Use the key below to assign the color. Then describe how the systems interact with each other

Key


Geosphere Hydrosphere Atmosphere Heliosphere Biosphere




1. Describe how do the systems interact?



2. Describe how do the systems interact?



3. Describe how do the systems interact?



4. Describe how do the systems interact?